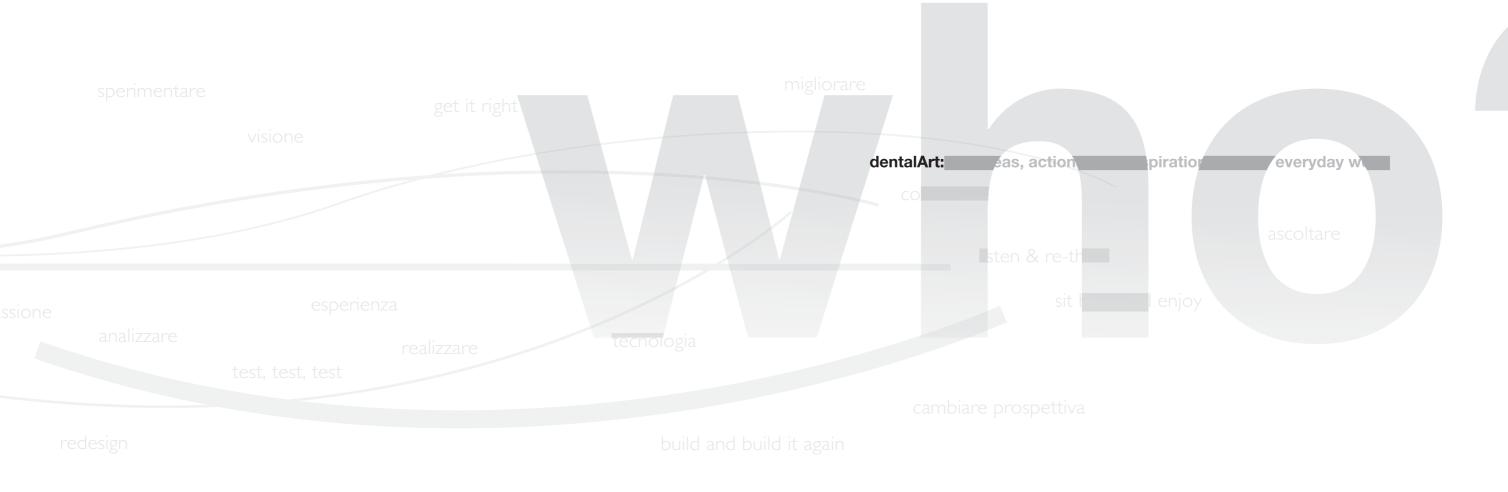


lab area:

lab_penta_g.lab





lab area: index

work benches:

06 lab line

Simplicity, modularity, customization: the Lab line work benches are practical and ergonomic, designed to provide the maximum freedom of choice with the maximum reliability. Our "Lab" line demonstrates all the technical quality that is dentalArt's trademark.

16 penta line

Top design and functionality. The Penta line work benches are designed for larger work spaces and for added value, including in terms of image. Modular and customizable, they are designed to suit all accessories and constructed with the highest quality materials, constituting a new "evolutionary leap" in the technology.

suction system:

26 dustinet

A revolutionary suction system designed for dentalArt work benches but adaptable to all other models on the market. It does not have the classic dust bag since the dust is collected in a capacious metal container. The filter protects the motor and restores clean air to the environment.

complementary furnishings:

28 g.lab line

A complete and exclusive collection of furniture and fittings for Lab and Penta work benches: versatile furniture and fittings designed to fit into any kind of working environment and to adapt to the needs of all professionals, thanks to specific accessories for all types of activity.



What you see is. Simply. A basic, solid, linear work bench. A concept based on precision and concreteness: to provide the greatest freedom of choice – in the colours, modules and accessories – as well as complete reliability. Height-adjustable lamps, a foldaway monitor, smooth, silent roller-runner drawers: every instrument is there, just where you expect it, so that you can find everything without having to look for it, with the utmost comfort. Customizable and modular, Lab is designed to last, to grow with you and to adapt perfectly to your work, like an ideal extension of your mind. And your arms. In the care paid to every detail, the ease of installation and cleaning, Lab expresses all the technical quality that is dentalArt's trademark, with furniture that embodies its "credo". Lab, by dentalArt:



lab: technical nature.


7






lab: the natural order of things.













1. lamps 2. worktops 1.1 49W lamp for single station



bench (LAMPH + RM4) 1.2 lamp with 2 55W-neon and metal shelf, for double station bench (LAMPH2) 1.3 2x24W lamp with adjustable light, for single station bench (LAMPL) 1.4 2x24W lamp with height adjustable arm (LAMPB) 1.5 2x24W lamp with height adjustable arm and rotating articulation (LAMPBS)

lab: modules, accessories, functions. So you can always 5. suction find the best solution for your work.



2.2 beech worktop (RF1L) 2.3 pearl grey Corian® worktop 2.4 gris expo Silestone® quartz worktop (QTL)

3.1 grated side panel (PQ) 3.2 retractable screen under the worktop (X10ML)



5.1 single suction system DUSTINET with electronic speed governor (ASPG) 5.2 frontal suction system with magnetic peg and safety screen (GRAF) 5.3 suction peg (CASP)5.4 wooden armrest (APBR) 5.5 polyurethane foam



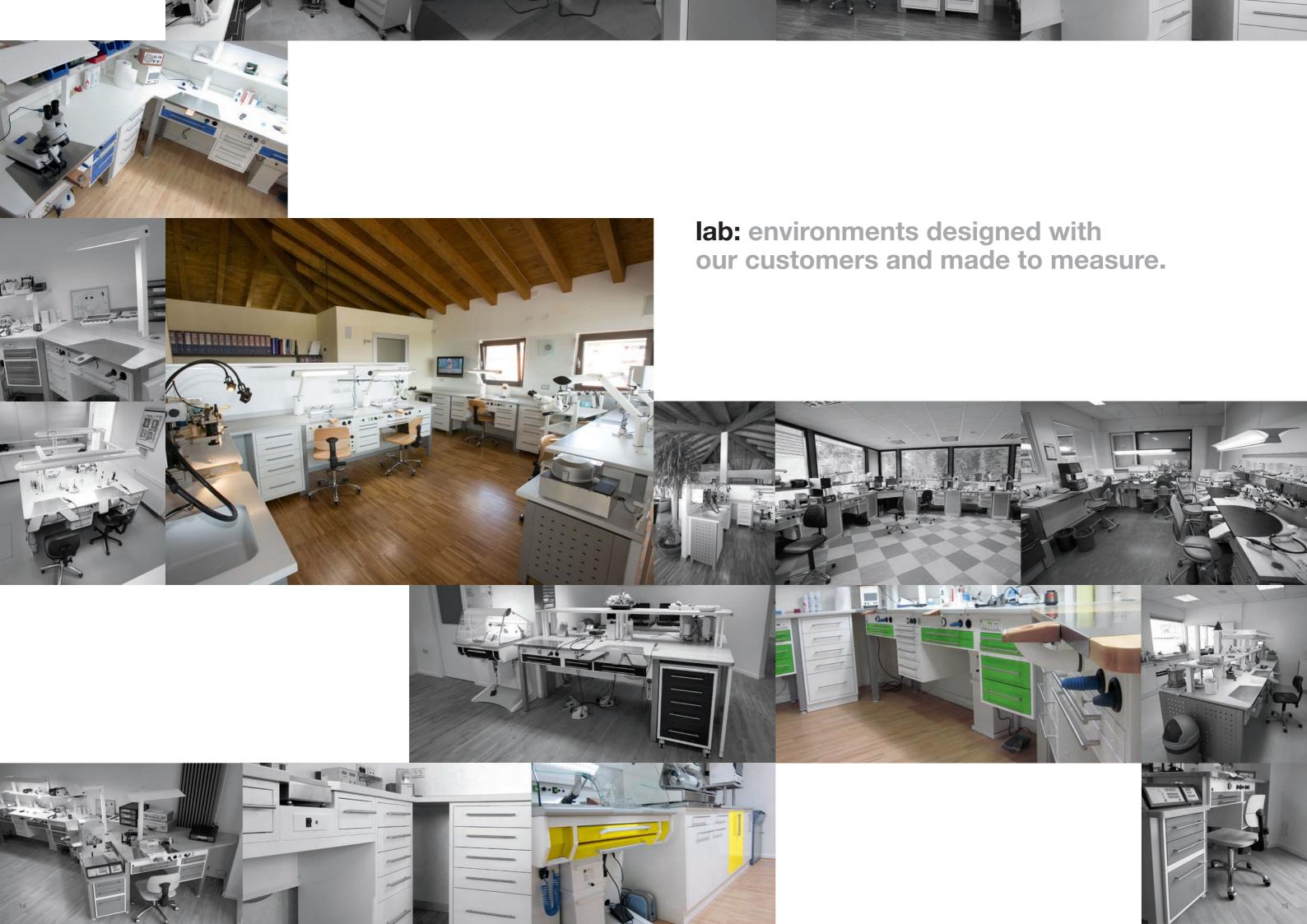








4.1 stool with gas spring. beech seat and back (125FE) 4.2 stool with gas spring. shaped beech seat and back (125FS) 4.3 stool with gas spring. black polyurethane seat and back, base in bright aluminium (126DE) 4.4 stool with gas spring. beech seat and back with black padding, base in bright aluminium (126DF)






penta: giving more value to the technology, more space to the design.

Something special. Because your talent is special and it is worth the very best. Available in two models – narrower and wider – in order to suit all environments, the Penta work benches are designed to accommodate all accessories and are ready to fulfil all your wishes and to stay with you over time. The materials are of the highest quality, with soft and innovative shapes, highly advanced technological solutions and an almost infinite range of modules, colours, accessories and customizations: designed to furnish even the largest environments with rigour and rationality and to enhance your professionalism. Lamps fixed to the work top, with adjustable heights; roller-runner drawers; an anatomically designed front to the first drawer so that it can be used as an arm-rest; a technical channel as standard; integrated footrests; anodized aluminium or painted handles; a streamlined bench: these are just a few of the features that make these work benches unique and unmistakeable. A triumph of design and the purest expression of functionality, Penta will make your work environment more beautiful, harmoniousand comfortable. Penta, by dentalArt: the most highly evolved image of technology.

the most highly evolved image of tech





penta: everything in its place.











penta: modular concept.










bench (LAMPH + RM4) 1.2 lamp with 2 55W-neon and metal shelf, for double station bench (LAMPH2) 1.3 2x24W lamp with adjustable light, for single station bench (LAMPL) 1.4 2x24W lamp with height adjustable arm (LAMPB) 1.5 2x24W lamp with height adjustable arm and rotating articulation (LAMPBS)

4. suction





4.1 single suction system DUSTINET with electronic speed governor (ASPG) 4.2 frontal suction system with magnetic peg and safety screen (GRAF) 4.3 suction peg (CASP) 4.4 wooden armrest (APBR) **4.5** polyurethane foam armrest



penta: modules, accessories, functions. So you can always find the best solution for your work.



2.1 grey laminate worktop (X5L) 2.2 beech worktop (RF1L) 2.3 pearl grey Corian® worktop 2.4 gris expo Silestone® quartz worktop (QTL)





3. stool

3.1 stool with gas spring. Beech seat and back (125FE) 3.2 stool with gas spring. Shaped beech seat and back (125FS) 3.3 stool with gas spring. Black polyurethane seat and back, base in bright aluminium (126DE) 3.4 stool with gas spring. Beech seat and back with black padding, base in bright aluminium (126DF)



....







.......





Dustinet: the revolutionary suction system. So you can forget about emptying the dust bag.



Dustinet is the dentalArt designed suction system. It is revolutionary because it has unprecedented construction and functional features and ensures a level of working comfort never before experienced. The perfect complement for all dentalArt work benches, it is adaptable, with simple accessories, to all models currently on the market.

Electronic details:

Designed to operate with the various micromotors available on the market (max power consumption 300 Watts).

Practical and ecological:

the filter lasts longer.

because without a dust bag,


- 3 levels of regulation of volume of aspirated air 20-30-40 l/sec.
- automatic start-up of suction with the micromotor
- worn motor brushes warning (first replacement after 850 working hours) clogged filter warning with interruption of suction and micromotor operation
- manual setting or automatic memorization for different models of

The secret is in the filter. This is not the classic dust bag that has to be periodically replaced, but a system that protects the motor and filters the air in the environment. It can be cleaned simply with a paintbrush, so it stays fully efficient for longer. And of course this means that maintenance costs are drastically reduced too. The dust is collected inside a capacious metal container that is easy to remove, empty and put back into position.

Filter:



Filtering capacity 99.99% at an air speed of 0.056 m/s. Filtered surface.:18.8 dm2 BIA certified no. 9706730/6210





Designed to recover dust from precious metals. The filter is inserted into the suction tube immediately after the peg, so that metal is not dispersed along the suction tube.

Suction pegs:

- 1. CASP: Wooden suction peg with Plexiglas protection screen, for working with the collection drawer open.
- 2. GRAF: frontal suction peg with glass protection screen and wooden support. This peg is particularly suited to work on the metal plate on the work top.
- 3. GRAFC: frontal suction pegwith glass protection screen and wooden support between the peg and the work top. This model of peg integrates the requirements of work on the metal plate and work with the waste drawer open.

Suction:

Versions for dentalArt work benches:

ASPG: Standard suction for dentalArt benches

ASPGA: Self-cleaning suction for dentalArt benches.Ideal for continuous and intense work since the activation of a blast of air using the foot pedal allows the filter to be cleaned without interrupting the operator's work.

Universal version:

ASPGV/ASPGE:

Universal suction applicable to any work bench

Technical characteristics:

Suction motor power 1200W Air capacity when empty 20-30-40 l/sec Standard colour white WA005 Internal diameter of suction pipe 4cm

Dimensions L=30 H=66 D=27cm Weight 18 Kg Noise 66dB(A) Input fuse 315 mA on board -

6.3 A on motor



g.lab: special complementary furnishings for your laboratory.

with dentalArt's wealth of experience we have created a complete and exclusive collection of furniture and complementary furnishings for the Lab and Penta work benches: these versatile furniture and furnishings are designed to be included in any kind of work setting and to be adapted to the requirements of all professionals, with the help of specific accessories for all kinds of activities (plaster casts, suction hoods, etc.). The rear opening, protected by removable panels, facilitates access to the walls and thus to the electric sockets, cables and connections. The bases of the benches can also be removed, for easier and more efficient cleaning. All the furniture can be installed on plinths or integrated into the structure; they can also be personalized in terms of size, colour and the availability of work surfaces. "Soft" clasps and hinges, making all movements soft and silent, and optional wall cabinets enhance this range, that fully meets dentalArt's high standards of quality. The furniture, already on the production line, comes provided with the connections for final installation, based on the construction characteristics and the client's requirements.











1. stainless steel fume cabinet with air extractor fan with metallic filter and arrangement for active carbon filter (GK2)



5.1 table for polishing unit (GT) 5.2 suction system with double polishing unit, with lamp and splash-proof shatter-proof glass (ALPBC)



2. stainless steel hanging fume cabinet, air extractor fan with potentiometer and metallic filter (KP1)

g.lab: personalization is always the key word with dentalArt.



3. welding station trolley (GKS)

4. built-in stainless steel gas burner (KS4)





2.1 grey laminate worktop with stainless steel sink (X5L+KS1) 2.2 beech worktop (RF1L) 2.3 quartz worktop (QT) with stainless steel sink and support for model trimmer (R7+GSQ) 2.4 stainless steel worktop and sink (RP1+R6)

2. worktops

g.lab: modules, accessories, functions. So you can always find the best solution for your work.

5. plaster traps


1. structure



5.1 plastic plaster trap (VD1) 5.2 stainless steel plaster trap (VD3)



4. handles



4.1 handle combined with PENTA benches 4.2 handle combined with LAB benches

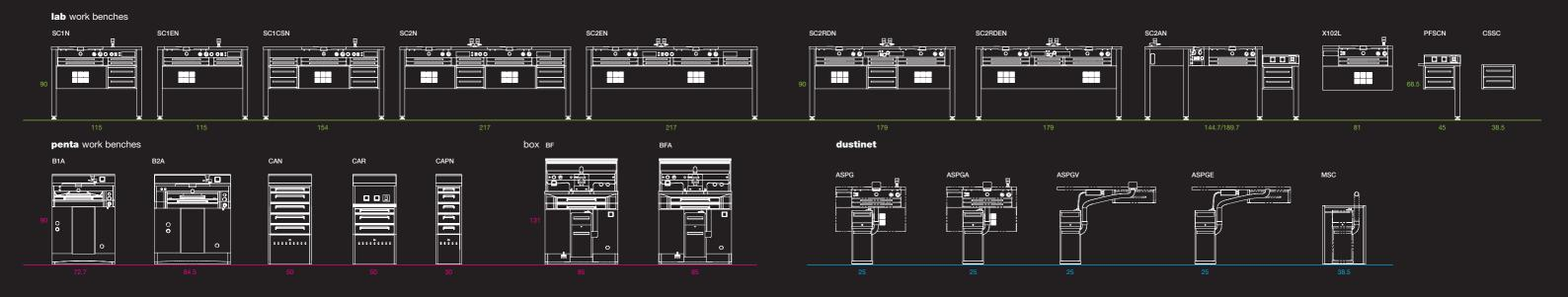


3. accessories









It's up to you now. Take the measurements and choose the modules you need to create your ideal laboratory.





The 12-step production process is carried out entirely within dentalArt.


38

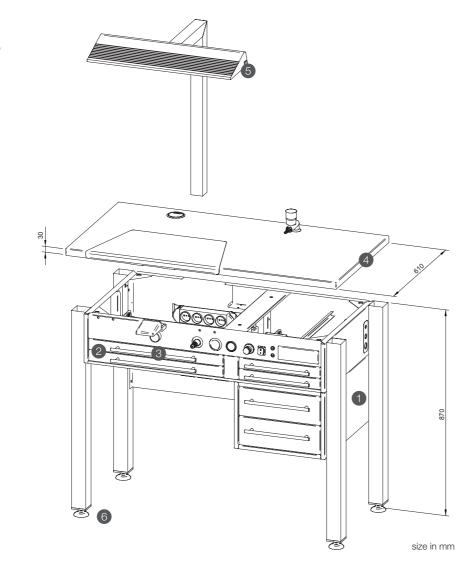
specifications and customisation

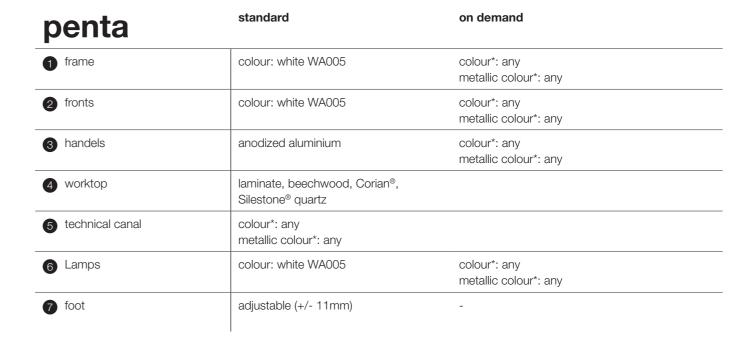
dimensions, materials, options, and colours

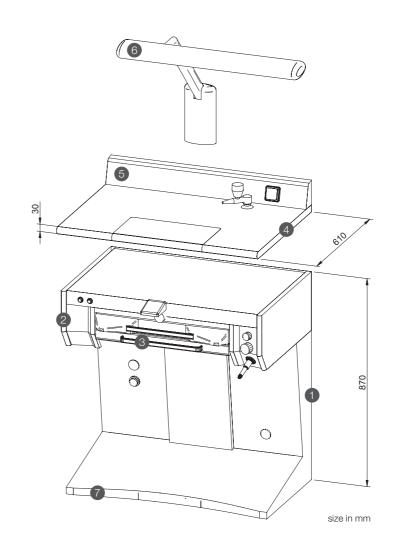
lab	standard	on demand	
1 frame	colour: white WA005	colour*: any metallic colour*: any	
2 fronts	colour: white WA005	colour*: any metallic colour*: any	
3 handels	stainless steel		
4 worktop	laminate, beechwood, Corian®, Silestone® quartz		
6 Lamps	colour: white WA005		
6 foot	adjustable (+/- 11mm)	-	

*colour: when we say "any" we really do mean "any".










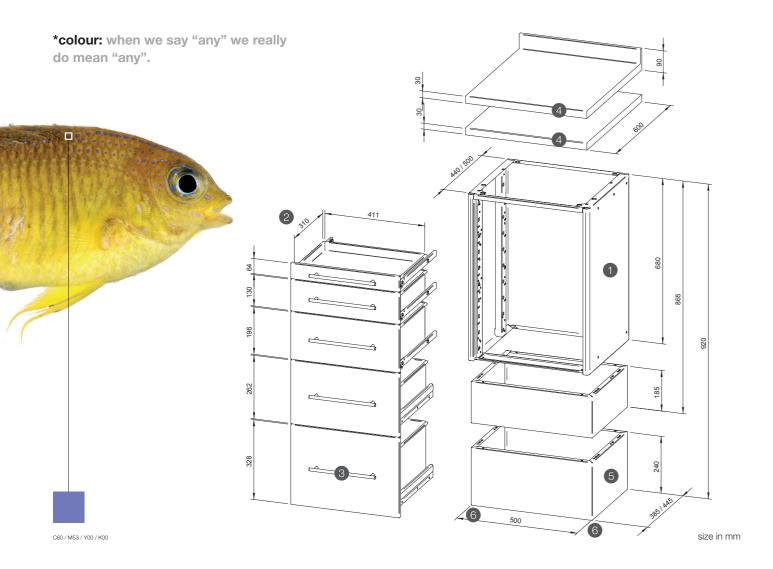
*colour: when we say "any" we really do mean "any".



specifications and customisation

dimensions, materials, options, and colours

g.lab	standard	on demand	
1 frame	colour: white WA005	colour*: any metallic colour*: any	
2 drawers	dimensions: from T1 to T5 fronts colour: white WA005	colour*: any metallic colour*: any	
3 handels	anodized aluminium, stainless steel	colour*: any metallic colour*: any	
4 worktop	laminate, beechwood, Corian®, Silestone® quartz, stainless steel		
5 lower plinth	colour: white WA005	colour*: any metallic colour*: any	
6 foot	adjustable (+/- 11mm)	-	





project: lissak.com photos: Riccardo Urnato copy: Matteo Pretto

printed in italy by Antiga



dentalArt SpA Via dell'Artigianato 5 36030 Montecchio Precalcino



